

EVOS

150kW



Condensing boiler with stainless steel heat exchanger technology.

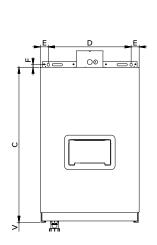
Features

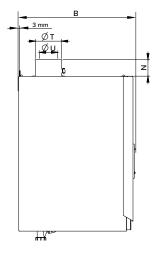
- Robust stainless steel heat exchanger
- 5 year warranty* (T&Cs apply)
- 20% hydrogen blend ready
- NOx class 6 for all models
- 5:1 turndown
- Compact design
- Large product range up to 150kW
- 6 bar max operating pressure (80kW and above)

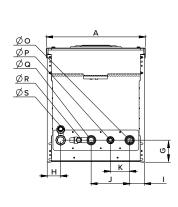
- > Cascade ability of up to 900kW (exceptions apply)
- > Full suite of cascade accessories available
- > Energy efficiency class A
- Full range of hydraulic separation options available
- Pump modulation controls built into boiler software

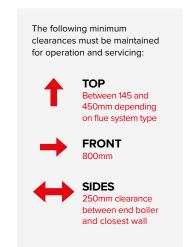
Dimensions and Clearances

Boiler	Dimension A	Dimension B	Dimension C	Dimension D
150kW	487mm	668mm	895mm	408mm

















EVO S		
	Unit	150kW
Part Number		100008264700
Performance		Į.
Nominal heat input Qn	kW	145
Minimum heat input Qmin	kW	29
Modulation		5:1
Nominal output Pn (80/60)	kW	141.1
Nominal output (50/30)	kW	154.5
Max total cascade output (80/60)	kW	847
Thermal efficiency - 100% GCV	%	97.4
Thermal efficiency - 30% NCV	%	108.6
Part L 2022 seasonal efficiency	%	97.8
Seasonal space heating efficiency (ErP)	%	93
Space heating energy efficiency class		n/a
Standing loss	w	69
Combustion		
Min/Max gas pressure (NG)	mbar	17/25
Gas flow rate at Pn (15°C) (NG)	m³/h	15.3
NOx Emissions according to EN 15502-1 (Gross)	mg/ kWh	39
NOx class		6
Hydraulic		
Flow rate at nominal heat input Qn	m3/h	6.23
Flow rate at minimum heat input Qmin	m3/h	3.44
Maximum operating pressure	bar	6
Minimum operating pressure	bar	1
Maximum operating temperature	°C	85
Water content	L	11
Sound power at Pmax Lw	dB(A)	59.2
System Hydraulic Info (NG & LPG)		
Hydraulic resistance (ΔT 11 °C)	mbar	2278
Flow rate (ΔT 11 °C)	I/min	188.3
Hydraulic resistance (ΔT 15 °C)	mbar	1223
Flow rate (ΔT 15 °C)	l/min	138.1
Hydraulic resistance (ΔT 20 °C)	mbar	701
Flow rate (ΔT 20 °C)	l/min	103.6
Hydraulic resistance (ΔT 25 °C)	mbar	441
Flow rate (ΔT 25 °C)	l/min	82.9
Max system temp differential	°C	30*
Hydraulic resistance (ΔT 30 °C)	mbar	313
Flow rate (ΔT 30 °C)	l/min	69.1

	Unit	150kW		
Part Number		100008264700		
Flue				
C = Concentric Flue, B = Open Flue				
Approved flue systems		B23, B23P, C13, C33		
Flue size		100/150		
Concentric flue system max length (NG)	m	6		
Max allowable nozzle pressure open flue (80/60) NG	Pa	190		
Max allowable nozzle pressure open flue (50/30) NG	Pa	170		
Flue gas mass flow rate (80/60) NG	g/s	67.5		
Flue gas mass flow rate (50/30) NG	g/s	60.8		
Electric				
Electrical supply		230V - 50Hz		
Power consumption at Qn	kW	0.26		
Power consumption in standby mode	kW	0.003		
Physical				
Dry weight	kg	100		
Gas supply connection		G 1"		
Flow/Return connections		G 11/4"		
Clearances - front of boiler (service clearance)	mm	800		
Clearances - boiler to wall	mm	250		
Clearances - above boiler casing (B23/B23P flue)	mm	289		
Clearances - above boiler casing (C13 flue)	mm	325		
Clearances - above boiler casing (C33 flue)	mm	145		
Available Accessories				
Inline cascade kits		~		
High efficiency boiler pump		~		
Bespoke low loss headers	~			
Pre-sized PHEXs	· · · · · · · · · · · · · · · · · · ·			
Additional circuit control kits	~			
Modbus communication gateway	✓			
Temperature sensor kits	✓			
Remote run/fault signalling kit	✓			

EVO S

ACV UK Ltd

St. David's Drive, St. David's Business Park, Dalgety Bay, Fife, KY11 9PF uk.sales@acvuk.com | acv.com/gb



 $^{^{\}ast}$ Boilers must be at maximum load to achieve this temperature differential